# tobii dynavox



# Proudly presents -

# "Flexible Communication Tools in TD Snap"

March 22<sup>nd</sup>, 2022 @ 7:00 pm ET (Toronto)

# tobii dynavox

# Flexible Communication Tools in TD Snap

Karen Rodgers MS/CCC-SLP

## Required Disclosures

**Financial**: **Karen** is a full-time employee of Tobii Dynavox.

**Nonfinancial**: **Karen** has no nonfinancial relationships to disclose.

**Content**: Because of the unique characteristics of our product(s), this presentation will

focus exclusively on Tobii Dynavox solutions and will not include information on

other similar communication or educational product(s).



#### **Get Ready to Learn....**



The communication tools needed to provide a robust system



The strategies for implementing use of these communication tools



The resources needed to support success for the communicator





#### **tobii** dynavox







Core Words



Word Lists



Keyboards



Topics



QuickFires





#### **Novel Communication Tools**







#### **Formulaic Communication Tools**

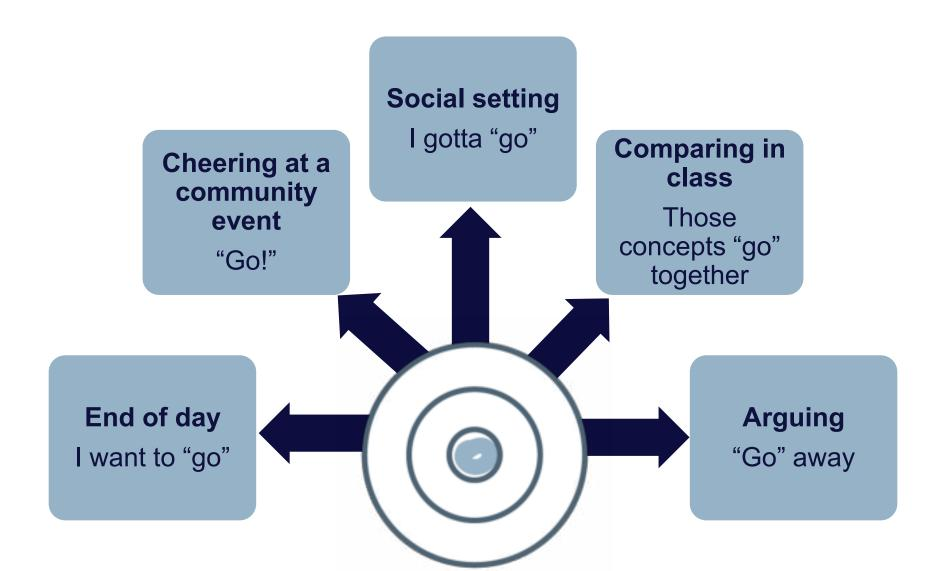






Core words can be used in a variety of contexts

#### Core Words are flexible.







Word Lists provide vocabulary that is specific to a topic, environment, or individual

### Word Lists are flexible.

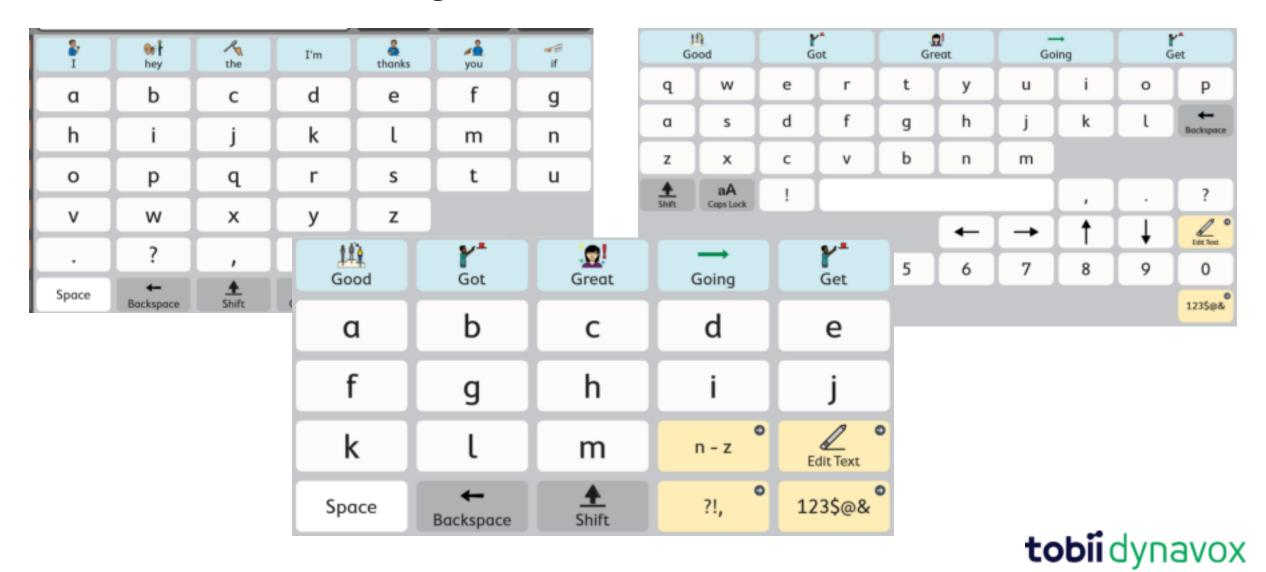






Keyboards target literacy skills at any level.

# Keyboards are flexible.







Topics provide efficient access to motivating phrases.

## Topics are flexible.







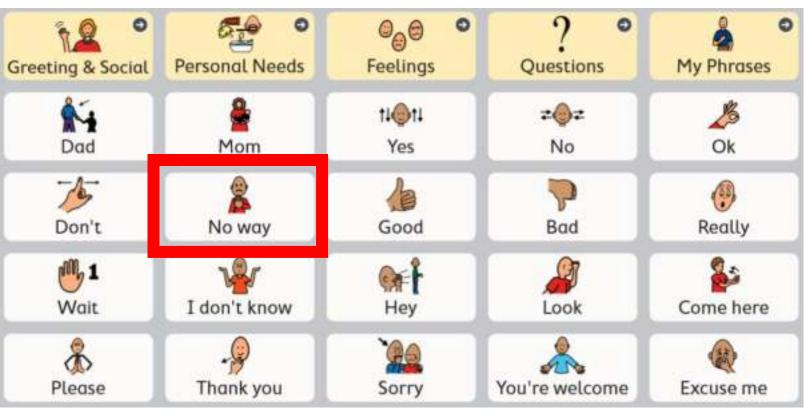




QuickFires act as conversation starters, fillers, and turn-taking messages.

### QuickFires are flexible.







# Let's See The Tools in Action!

Core Words



Word Lists



Keyboards



Topics



QuickFires



tobiidynavox

# **Now What?: Implementing the tools**

# Implementing the Tools

Modeling



Creating a Positive Communication Environment



Recognizing Success





## What is modeling?

Modeling is using the communication system while YOU interact and talk with the AAC communicator.





## Why model?

AAC communicators need to see and hear other people speaking in their own modality.



# Modeling Top Tips

Touch and speak



Use key words



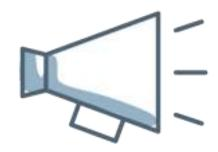
Remove demands



Make mistakes



Think out loud





Lotsacomptons. (2018, July 9). Cookies and Core [Video File]. Retrieved from : https://www.youtube.com/watch?v=kGFqjhKajdM



# What is a positive communication environment?

Fostering positive attitudes and strategies to help AAC communicators feel safe and encouraged.





# Creating a Positive Communication Environment Tips



Respond to all attempts



Wait



Assume competence



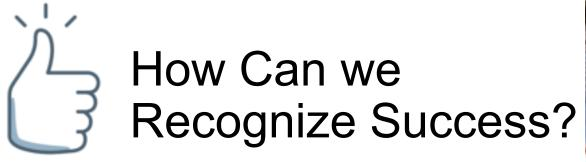
Provide support when needed



Focus on use



Address challenges



Recognize success as it applies to natural interactions.







Increased attention



Increased imitation



Longer or varied interactions



More enjoyment



Increased use of AAC



Increased initiation

tobiidynavox

Let's discuss:

Does this change the way you'll approach measuring progress?

tobiidynavox

# You Can Do It!: Implementing resources

# Implementing Resources

#### **Communication Book**



# Core First Learning Books and Lessons



#### Communication Book



Introduce communication tools right away

Provide for all communication partners for modeling

Use where it may be inconvenient to have a device



# Core First Learning



Lotsacomptons. (2017, September 18). AAC Core Vocabulary: Want [Video File]. Retrieved from: <a href="https://www.youtube.com/watch?v=8lKqvfNEP4U&t=1s">https://www.youtube.com/watch?v=8lKqvfNEP4U&t=1s</a>





**Live Events** 



**Learning Hub** 



**Contact Us** 



# Visit the Learning Hub



Magic of Modeling Course



Creating a Positive
Communication Environment
Course



Core First Lessons and Books





## Find your Solutions Consultant

#### Looking for personalized support?

Your local Solutions Consultant can help you with products, funding, and more!

